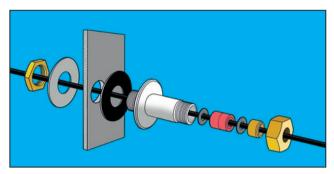
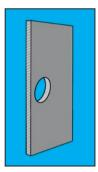
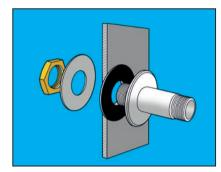
Deck and bulkhead Installation Guide



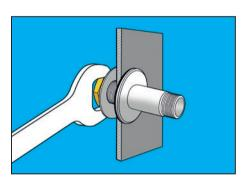
Standard Gland parts.



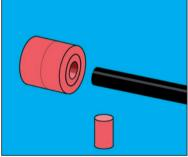
Clearance hole =Thread diameter + 2 mm max.



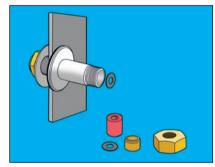
2 Fit the gasket and washer.



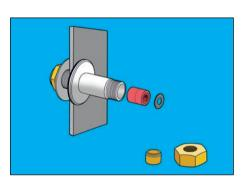
3 Tighten the lock nut.



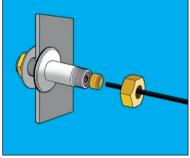
4 Remove the minimum number of rings to allow cable to pass though the seal.



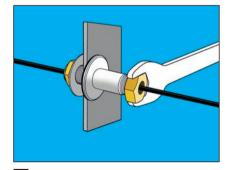
5 Size the first washers to cable and insert it if required.



6 Push seal into place.



7 Size the second washer to the cable and insert it to the cable if required



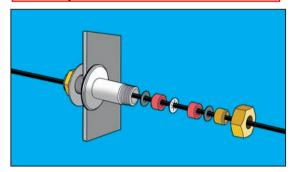
8 Push cable trough assembled gland and tighten nut.

Glands may be welded to the deck / Bulkhead.

First remove electroplating from the edges of flange to create a clean surface.

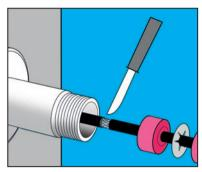
It is recommended that a full weld is completed around the Gland on both sides of the Deck / Bulkhead. No Gasket/External washer or Locknut are required.

Remove any paint and debris from the bulkhead/deck between steel-washer and gland, make sure the surface is clean prior to installation to ensure continuity.

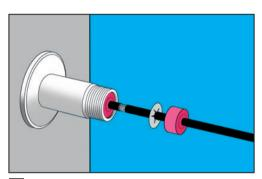


EMC Conversion parts.

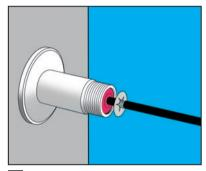
See figure 1-3 on the left page and then continue on this page, figure 4-11.



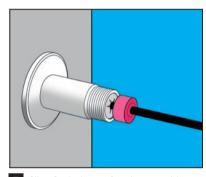
4 Pull cable though gland and carefully trim 5 mm of outer sheath.



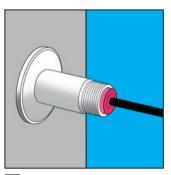
5 Push first piece of seal into place.



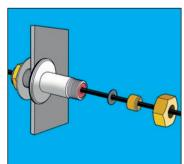
6 Slide EMC piece over cable until contacts with cable braid.



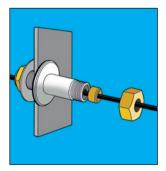
7 Slice 2nd piece of seal over cable.



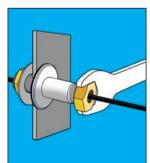
8 Carefully push complete seal and cable back into gland maintaining EMC contact.



9 Carefully push complete seal and cable back into gland maintaning EMC contact.



O Size the second washer to the cable and insert it to the cable if required



Push cable trough assembled gland and tighten nut.

Glands may be welded to the deck / Bulkhead.

First remove electroplating from the edges of flange to create a clean surface.

It is recommended that a full weld is completed around the Gland on both sides of the Deck / Bulkhead. No Gasket/External washer or Locknut are required.